

3D FREEPRINT® DENTAL RESINS





CONTENT

PRODUCT OVERVIEW 3D PRINTING MATERIALS

Product overview	.3
Product matrix	4
FREEPRINT® temp	6
FREEPRINT® crown	8
FREEPRINT® denture 1	0
FREEPRINT® tryin1	2
FREEPRINT® ortho1	4
FREEPRINT® splint 2.01	6
FREEPRINT® softsplint1	8
FREEPRINT® IBT2	0.
FREEPRINT® tray 2.02	22
FREEPRINT® model2	<u>'</u> 4
FREEPRINT® model 2.02	26
FREEPRINT® model T2	8.
FREEPRINT® model WW3	80
FREEPRINT® gingiva3	32
FREEPRINT® cast 2.03	34
Validated 3D printers3	16
Validated curing devices3	8
Good to know3	19
3D Workflow4	-0
Certification4	-2
Product clips4	13

































FREEPRINT® Matrix

Material type	Application	Colour	Characteristics	Medical device Class MDR	Medical device Class FDA	Medical device Class China
temp	temporary crowns & bridges anterior and posterior tooth restorations	A1, A2, A3	natural transparency and tooth esthetics extremely high construction precision high mechanical stability biocompatible	lla	II	-
crown	permanent crowns, denture teeth long-term temporary bridges	A1, A2, A3, B1, B3, C2, D3, BL	natural transparency and tooth esthetics highest abrasion resistance	in process	in process	-
denture	removable denture bases total prosthesis	pink-transparent, pink	long-term stable and biocompatible dentures fast printing perfect fit biocompatible	lla	Ш	-
tryin	functional try-ins for complete and partial dentures	A2	fast, material saving production high mechanical stability	in process	in process	-
ortho	surgical guides for implant dentistry orthodontic base components	clear-transparent	very high mechanical stability & construction precision high printing speed sterilizable biocompatible	lla	I	I
splint 2.0	• hard splints	clear-transparent	high mechanical flexural strength and stability high initial final hardness biocompatible	lla	ı	ı
softsplint	flexible splints Nightguards	clear-transparent	flexible easy to polish high tension-free wearing comfort	in process	in process	-
IBT	orthodontic transfer trays for positioning brackets	transparent	elastic and tear-resistant secure and precise fixing of brackets biocompatible	L	L	-
tray 2.0	individual impression and functional trays base resin plates	green	high dimensional stability, torsional rigidity max. construction speed compatible with all impression materials biocompatible	I	ı	TEC resin

Material type	Application	Colour	Characteristics	Medical device Class MDR	Medical device Class FDA	Medical device Class China
model	working, situation and control models	ivory, grey, sand	maximum surface hardness dimensional stability pleasant haptic very good construction precision	TEC resin	TEC resin	I
model 2.0	master, working and situation models	caramel, grey, light grey, sand	high detail reproduction max. surface hardness and dimensional stability plaster-like appearance and haptic very good construction precision	TEC resin	TEC resin	I
model basic	working, situation and control models	beige	high surface hardness and dimensional stability pleasant haptic good construction precision	TEC resin	TEC resin	-
model KFO	model production and orthodontic models	white	plaster-like haptic distinctive edge and dimension stability highest surface quality	TEC resin	TEC resin	-
model T	working models for thermoforming technique and aligner technology	light blue	high temperature resistance to process-related temperature stress high edge strength	TEC resin	TEC resin	ı
model WW	working models for thermoforming technique and aligner technology	blue-transparent	water-washable high temperature resistance	TEC resin	TEC resin	-
gingiva	flexible gingival masks for dental 3D models	gingiva	3D reproduction of functional gingival model segments excellent elasticity and tear- resistance natural gingiva esthetics	TEC resin	TEC resin	1
cast 2.0	dental casting objects for precision casting	red-transparent	residue-free burning out high dimensional stability after printing precise and distortion-free results, even for delicate constructions	TEC resin	TEC resin	1



FREEPRINT® temp

TEMPORARY CROWNS & BRIDGES ANTERIOR AND POSTERIOR TOOTH RESTORATIONS

Light-curing formulation for 3D printing of temporary crowns & bridges.

Colours: A1, A2, A3 Wavelength: 385 nm

Medical Product Class IIa

- High breaking strength
- Short post-processing
- Low material consumption
- MMA & THF-MA free





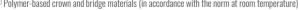








Property	Standard	Unit measurement	Result
Flexural strength	DIN EN ISO 10477 ¹⁾	MPa	> 100
Flexural modulus	DIN EN ISO 10477 ¹⁾	MPa	> 2300
Water sorption	DIN EN ISO 10477 ¹⁾	μg/mm³	< 40
Water solubility	DIN EN ISO 10477 ¹⁾	μg/mm³	< 7,5
Hardness	-	Barcol	> 40
Biocompatibility	DIN EN ISO 10993-1 ²⁾	-	complies



¹⁾ Polymer-based crown and bridge materials (in accordance with the norm at room temperature) ²⁾ Biological evaluation of medical devices – Part 1: Evaluation and testing within a risk management process

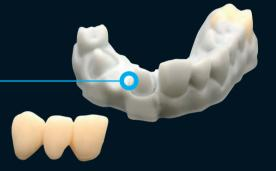
04058	FREEPRINT® temp A1	500 g
04059	FREEPRINT® temp A2	500 g
04060	FREEPRINT® temp A3	500 g
04062	FREEPRINT® temp A1	1.000 g
04063	FREEPRINT® temp A2	1.000 g
04064	FREEPRINT® temp A3	1.000 g

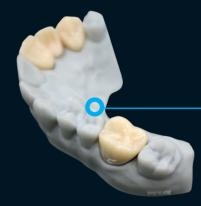




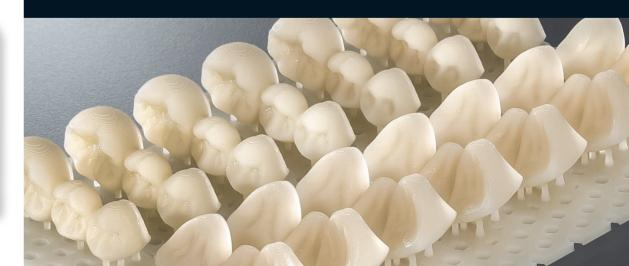
The natural-looking translucent colours (according to VITA classical A1-D4 shade guide) can be aesthetically modified for single crown and bridge restorations.

Temporary restorations provide a high level of oral stability and in conjunction with tempolink®, enable excellent marginal seal during an period of wear.





Easy polishing results in very high surface quality with exceptional abrasion resistance.



FREEPRINT® crown

PERMANENT CROWNS

DENTURE TEETH

LONG-TERM TEMPORARY BRIDGES

Light-curing formulation for 3D printing of permanent crowns, denture teeth and long-term temporary bridges.

Colours A1, A2, A3, B1, B3, C2, D3, BL

Wavelength: 385 nm

Medical Product Class IIa

- Wide range of aesthetically appealing colours
- Very high fracture strength and abrasion resistance
- Easy to grind and polish
- MMA & THF-MA free



Property	Standard	Unit measurement	Result
Flexural strength	DIN EN ISO 10477 ¹⁾	MPa	> 100
Flexural modulus	DIN EN ISO 10477 ¹⁾	MPa	> 2800
Water sorption	DIN EN ISO 10477 ¹⁾	μg/mm³	< 40
Water solubility	DIN EN ISO 10477 ¹⁾	μg/mm³	< 7,5
Hardness	-	Barcol	> 50

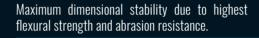
¹⁾ Polymer-based crown and bridge materials (in accordance with the norm at room temperature)

FREEPRINT® crown A1*	500g 023	72 1.000g	02376
FREEPRINT® crown A2*	500g 023	78 1.000g	02415
FREEPRINT® crown A3*	500g 024	17 1.000g	02446
FREEPRINT® crown B1*	500g 024	81 1.000g	02519
FREEPRINT® crown B3*	500g 026	45 1.000g	02758
FREEPRINT® crown C2*	500g 027	66 1.000g	02782
FREEPRINT® crown D3*	500g 027	83 1.000g	02825
FREEPRINT® crown BL*	500g 028	45 1.000g	02884





Brilliant colors (according to VITA classical A1-D4 shade guide) thanks to perfectly matched transparency and opacity.







No tendency to discolor thanks to low water absorption.



FREEPRINT® denture

REMOVABLE DENTURE BASES TOTAL PROSTHESIS

Light-curing formulation for the 3D printing of denture bases.

Colours: pink-transparent, pink

Wavelength: 385 nm

Medical Product Class IIa

- Very high surface quality, excellent to polish
- Extremely low shrinkage values compared to PMMA materials
- High wearing comfort
- MMA & THF-MA free, tasteless














Property	Standard	Unit measurement	Result
Flexural strength	DIN EN ISO 20795-1 ¹⁾	MPa	> 110
Flexural modulus	DIN EN ISO 20795-1 ¹⁾	MPa	> 2500
Water absorption	DIN EN ISO 20795-1 ¹⁾	μg/mm³	< 32
Solubility	DIN EN ISO 20795-1 ¹⁾	μg/mm³	< 1,6
Hardness	-	Shore D	>83
Biocompatibility	DIN EN ISO 10993-1 ²⁾	-	complies



¹⁾ Dentistry: Denture base polymers (in accordance with the norm at room temperature)
²⁾ Biological evaluation of medical devices – Part 1: Evaluation and testing within a risk management process

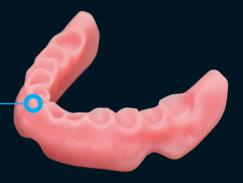


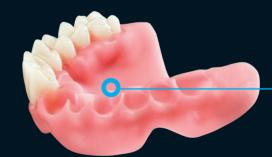




Natural aesthetics and a light transparency enable alignment with natural gingival color.

The rigid denture base withstands high loads in the oral environment.





Validated with the VITA VIONIC VIGO System. Fully compatible with prefabricated, 3D printed (FREEPRINT® crown) or milled teeth.



FREEPRINT® tryin

INDIVIDUAL FUNCTIONAL TRY-INS

Light-curing formulation for the 3D printing of individual functional try-ins of digitally manufactured denture bases.

Colour: A2

Wavelength: 385 nm

Medical Product Class IIa

- Fast material-saving production of functional try-ins
- Easy control of phonetics
- Easy to process
- MMA & THF-MA free



Property	Standard	Unit measurement	Result
Flexural strength	DIN EN ISO 178 ¹⁾	MPa	> 100
Flexural modulus	DIN EN ISO 1781)	MPa	> 2200
Hardness	-	Shore D	> 85


¹⁾ Plastics - Determination of flexural properties (in accordance with the norm at room temperature)







Fast and easy generative fabrication of functional try-ins of individual tooth setups.







Functional try-ins for complete and partial dentures in esthetically pleasing tooth color.



*Q4/21

FREEPRINT® ortho

SURGICAL GUIDES, AUTOCLAVABLE ORTHODONTIC BASE COMPONENTS

Light-curing formulation for the 3D printing of base parts for orthodontic appliances, surgical guides and X-ray templates.

Colour: clear-transparent Wavelength: 385 nm Medical Product Class IIa

- Validated for autoclave sterilization according to EN ISO 17664!
- Very high mechanical stability
- Compatible with FREEFORM® plast
- MMA-free, tasteless











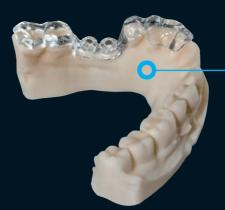




Property	Standard	Unit measurement	Result
Flexural strength	DIN EN ISO 20795-2 ¹⁾	MPa	> 75
Flexural modulus	DIN EN ISO 20795-2 ¹⁾	MPa	> 1650
Water sorption	DIN EN ISO 20795-2 ¹⁾	μg/mm³	< 32
Water solubility	DIN EN ISO 20795-2 ¹⁾	μg/mm³	< 5
Hardness	-	Shore D	> 82
Biocompatibility	DIN EN ISO 10993-1 ²⁾	-	complies



1.000 g 03989 FREEPRINT® ortho



The crystal-clear material allows reliable control of the working area during drilling.







Precise positioning and fixation of the drill sleeves enable safe positioning for the patient.



Dentistry - Part 2: Orthodontic base polymers (in accordance with the norm at room temperature)
 Biological evaluation of medical devices – Part 1: Evaluation and testing within a risk management process

FREEPRINT® splint 2.0

HARD SPLINTS

Light-curing formulation for the 3D printing of hard splints.

Colour: clear-transparent **Wavelength:** 385 nm

Medical Product Class Ila

- Easy to polish
- Highest bending & breaking strength
- High accuracy of fit
- MMA & THF-MA free, tasteless











Property	Standard	Unit measurement	Result
Flexural strength	DIN EN ISO 20795-2 ¹⁾	MPa	> 80
Flexural modulus	DIN EN ISO 20795-2 ¹⁾	MPa	> 2000
Water sorption	DIN EN ISO 20795-2 ¹⁾	μg/mm3	< 32
Water solubility	DIN EN ISO 20795-2 ¹⁾	μg/mm3	< 5
Hardness	-	Shore D	> 82
Biocompatibility	DIN EN ISO 10993-1 ²⁾	-	complies



²⁾ Biological evaluation of medical devices – Part 1: Evaluation and testing within a risk management process

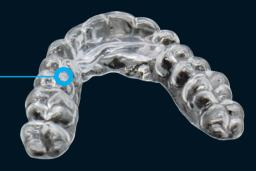






Hard occlusal splint, rigid type, with high efficiency.







Compatible with Freeform® plast for additional occlusal design in practice.



FREEPRINT® softsplint

FLEXIBLE SPLINTS NIGHTGUARDS

Light-curing formulation for the 3D printing of flexible splints.

Colour: clear-transparent **Wavelength:** 385 nm

Medical Product Class Ila

- Flexible
- High, tension-free wearing comfort
- Easy to polish
- MMA & THF-MA free, tasteless



Property	Standard	Unit measurement	Result
Tensile strength	DIN EN ISO 527-1 ¹⁾	MPa	> 20*
Elongation	DIN EN ISO 527-11)	-	> 50*
Hardness	-	Shore D	> 70*
Water sorption	DIN EN ISO 20795-2 ²⁾	μg/mm³	< 32*
Water solubility	DIN EN ISO 20795-2 ²⁾	μg/mm³	< 5*

¹⁾ Plastics: Determination of tensile properties (in accordance with the norm at room temperature)







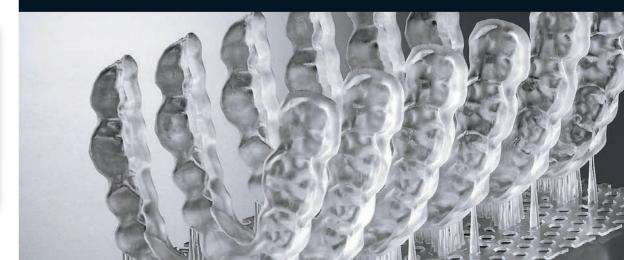
Clear-transparent, flexible occlusal splints for pleasant wearing comfort.

Versatile applications, e.g. occlusal splints, mouthguards, bite planes. snoring appliances.





Splints made of FREEPRINT® softsplint are easy to clean and to polish.



02894

²⁾ Dentistry - Part 2: Orthodontic base polymers (in accordance with the norm at room temperature)

FREEPRINT® IBT

TRANSFER TRAY **BRACKET POSITIONING**

Light-curing formulation for the 3D printing of flexible orthodontic transfer trays for positioning brackets.

Colour: transparent Wavelength: 385 nm Medical Product Class I

- Soft-elastic
- Secure bracket mounting
- Easy to remove from the mouth
- Bisphenol A, MMA & THF-MA free









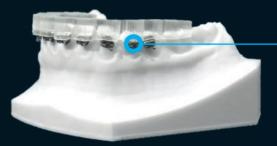


Property	Standard	Unit measurement	Result
Tensile strength	DIN EN ISO 527-1 ¹⁾	MPa	> 8
Elongation	DIN EN ISO 527-1 ¹⁾	-	> 60 %
Tear strength	DIN EN ISO 34-1 ²⁾	N/mm	> 35
Hardness	-	Shore A	> 90
Biocompatibility	DIN EN ISO 10993-1 ³⁾	-	complies

- Plastics: Determination of flexural properties (in accordance with the norm at room temperature)
 Rubber, vulcanized or thermoplastic: Determination of tear strength (in accordance with the norm at room temperature)
- ³⁾ Biological evaluation of medical devices Part 1: Evaluation and testing within a risk management process

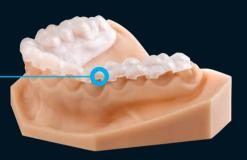


)4248	FREEPRINT® IBT	500 g
)4249	FREEPRINT® IBT	1.000 g
	·	



Easy, precise positioning and application of the brackets due to the indirect bonding technique.







The high tensile strength and flexibility provide hassle-free placement and subsequent removal of the templates in one single work step.



FREEPRINT® tray 2.0

INDIVIDUAL IMPRESSION TRAYS **FUNCTIONAL TRAYS BASE PLATES**

Light-curing formulation for the 3D printing of individual impression and functional trays, base plates.

Colour: green

Wavelength: 380 - 405 nm Medical Product Class I

- High bending and breaking strength
- Low viscosity
- Printable with 200 μm layer thickness
- MMA & THF-MA free, tasteless



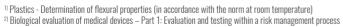






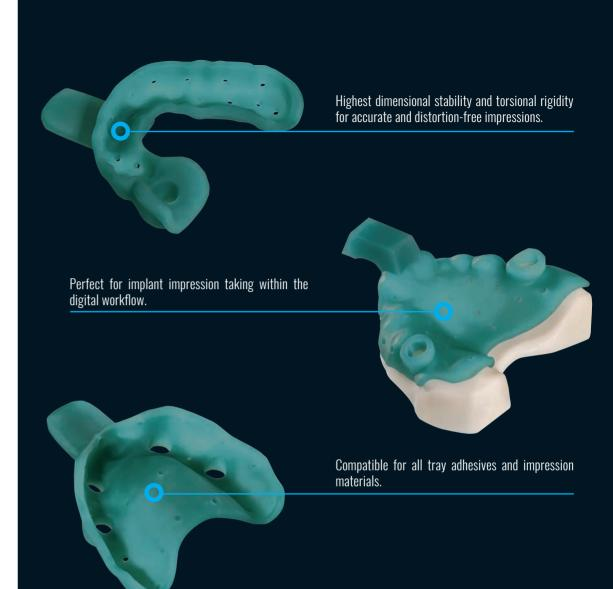


Property	Standard	Unit measurement	Result
Flexural strength	DIN EN ISO 178 ¹⁾	MPa	> 90
Flexural modulus	DIN EN ISO 178 ¹⁾	MPa	> 1900
Hardness	-	Shore D	> 84
Biocompatibility	DIN EN ISO 10993-1 ²⁾	-	complies











FREEPRINT® model

MODEL PRODUCTION
WORKING MODELS
SITUATION MODELS
CONTROL MODELS

Light-curing formulation for the 3D printing of dental master and working models.

Colours: ivory, sand, grey Wavelength: 380 - 405 nm Technical Product

- Fast-printing
- Maximum surface hardness
- Dimensionally stable
- Bisphenol A & MMA free












Property	Standard	Unit measurement	Result
Flexural strength	DIN EN ISO 178 ¹⁾	MPa	> 70
Flexural modulus	DIN EN ISO 1781)	MPa	> 1500
Hardness	-	Shore D	> 80

¹⁾ Plastics: Determination of flexural properties (in accordance with the norm at room temperature)

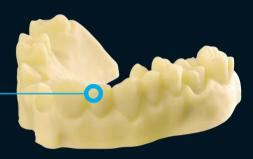


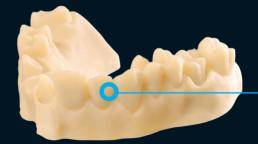




Haptics and stability meet the high requirements in model making.







Perfect detail reproduction due to plaster-like colours: grey, ivory, sand.



FREEPRINT® model 2.0

MODEL PRODUCTION
MASTER MODELS
WORKING MODELS
CONTROL MODELS

Light-curing formulation for the 3D printing of dental models, master, situation and orthodontic models.

Colours: caramel, grey, light grey, sand, white

Wavelength: 380 - 405 nm

Technical Product

- High detail precision
- Shortened post-processing
- Plaster-like appearance & haptics
- MMA & THF-MA free









Property	Standard	Unit measurement	Result
Flexural strength	DIN EN ISO 178 ¹⁾	MPa	> 80
Flexural modulus	DIN EN ISO 178 ¹⁾	MPa	> 1700
Hardness	-	Shore D	> 80

¹⁾ Plastics: Determination of flexural properties (in accordance with the norm at room temperature)

02850	FREEPRINT® model 2.0 caramel	1.000 g
02177	FREEPRINT® model 2.0 grey	1.000 g
02099	FREEPRINT® model 2.0 light grey	1.000 g
02128	FREEPRINT® model 2.0 sand	1.000 g
02148	FREEPRINT® model 2.0 white*	1.000 g
02068	FREEPRINT® model basic beige	1.000 g



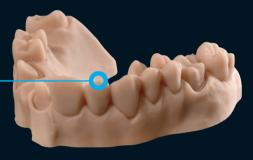
light grey

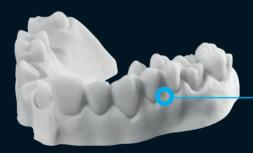
Sand

beige

Wide range of plaster-like colours: white, caramel, grey, light grey, sand, beige.

The distinct edge stability and abrasion resistance make the models comparable to conventional plaster models in terms of handling.





The extremely durable model surfaces are functionally highly durable.



FREEPRINT® model T

MODEL PRODUCTION THERMOFORMING TECHNIQUE

Light-curing formulation for the 3D printing of dental models for the thermoforming technique.

Colour: light blue

Wavelength: 380 - 405 nm

Technical Product

- High temperature resistance
- Maximum edge strength
- Plaster-like appearance & haptics
- Precise detail reproduction
- MMA-free









Property	Standard	Unit measurement	Result
Working temperature for therm	oforming foils	°C	≤ 195
Flexural strength	DIN EN ISO 178 ¹⁾	MPa	> 80
Flexural modulus	DIN EN ISO 178 ¹⁾	MPa	> 1700
Hardness	-	Shore D	>83

¹⁾ Plastics: Determination of flexural properties (in accordance with the norm at room temperature)

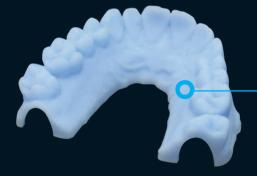




Maximum surface hardness and edge strength of the models.

The stability of the models is preserved even during heating in thermoforming.





The pronounced intrinsic stability enables manufacture of hollow thermoformed models.



FREEPRINT® model WW

MODEL PRODUCTION THERMOFORMING TECHNIQUE

Light-curing formulation for the 3D printing of dental models for the thermoforming technique.

Colour: blue-transparent Wavelength: 380 - 405 nm Technical Product

Water-washable

- No use of solvent necessary
- High temperature resistance
- Cost-efficient model production
- MMA & THF-MA free







Property	Standard Unit measurement					
Working temperature for thern	noferming foils	O°	≤ 195			
Flexural strength	DIN EN ISO 1781)	MPa	> 85			
Flexural modulus	DIN EN ISO 1781)	MPa	> 1800			
Hardness	-	Shore D	>82			

¹⁾ Plastics: Determination of flexural properties (in accordance with the norm at room temperature)

FREEPRINT® model WW





The water-washable material meets all requirements for digitally produced models in thermoforming.



The stability of the models is not affected by the heat.



The high edge strength and good intrinsic stability of the material allow production of hollow thermoformed models.



03105

FREEPRINT® gingiva

GINGIVAL MASKS

Light-curing formulation for the 3D printing of flexible gingival masks for dental models.

Colour: gingiva

Wavelength: 380 – 405 nm

Technical Product

- Excellent elasticity and tear-resistance
- Natural gingiva esthetics
- Dimensionally stable
- No subsequent shrinkage
- Bisphenol A, MMA & THF-MA free





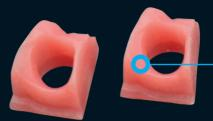


Property	Standard	Unit measurement	Result
Tensile strength	DIN EN ISO 527-1 ¹⁾	MPa	> 3
Tensile strain	DIN EN ISO 527-1 ¹⁾	-	> 90 %
Final Hardness	-	Shore A	> 70

¹⁾ Plastics: Determination of tensile properties (in accordance with the norm at room temperature)



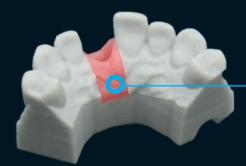




Permanently ductile, even during long storage.







For 3D reproduction of functional gingival model segments in a digital workflow in conjunction with FREEPRINT® model.



FREEPRINT® cast 2.0

CASTING OBJECTS

Light-curing formulation for the 3D printing of high precision casting objects.

Colour: red-transparent **Wavelength:** 380 - 405 nm

Technical Product

- Residue-free burning out
- Distortion-free and precise, even for delicate constructions
- Suitable for phosphate-bonded embedding materials
- Low viscosity for fast cleaning
- MMA & THF-MA free



500 g 1.000 g





Property	Standard	Unit measurement	Result
Flexural strength	DIN EN ISO 178 ¹⁾	MPa	> 70
Flexural modulus	DIN EN ISO 178 ¹⁾	MPa	> 1700
Heating temperature	-	-	1 h @ 800 °C
Cauterisation residual as	h content	-	< 0,1 %

¹⁾ Plastics: Determination of flexural properties (in accordance with the norm at room temperature)

FREEPRINT® cast 2.0

FREEPRINT® cast 2.0







Reliable precision for cast objects.

Any corrections or repairs after printing are possible with easyform gel LC.





Distortion-free and stable, even with delicate frameworks. Enables direct FIT CHECK.



02548

02632

FREEPRINT®

PROCESS VALIDATION PRINTERS

model	~	~	~	~	✓	~	~	✓	✓	~	~	~	~	~	~	~	~	~	~	~
model 2.0	✓	~	~	~	~	~	~	~	~	~			~	~	~	~	~	~	~	~
model T	~	~	~	~	~	~	~	~	~	~	~		~	~	~	~	~	~	~	*
model WW	~	~	~	~											~	~	~	~	~	~
gingiva	~	~	~	~	~	~	~	~	~	~		•	~	~	~	~	~	~	~	~
cast 2.0	~	~	~	~	~	~	~	~	~	~	П		_	~	_	~	~	~	~	~



CERTIFIED VALIDATED RELIABLE

Only the combination of high-performance resins with scientifically based expert knowledge from all areas of the digital workflow leads to cumulated expertise, to truly innovative products, and thus to an unlimited choice of materials. FREEPRINT® materials are validated for all standard DLP & LCD printers. Our validation portfolio is continuously being expanded with new materials and qualified printers. To this end, our experts check and document complete process sequences in accordance with the relevant standards and regulatory requirements. This ensures permanently reproducible results and constant product quality.

Digital Workflow requires profound material competence and a close cooperation with the technology partners in order to perfectly match individual elements of the process chain. For transparency and process reliability, all FREEPRINT® instructions for use comprise an overview of validated printers, certified finishing equipment (post-exposure, cleaning, etc.) and detailed flowcharts of the manufacturing process.

Our expert team will support you with useful tips.

edition: 01.09.21





TEC RESINS

MEDICAL RESINS

FREEPRINT®

MEDICAL RESINS

TEC RESINS

PROCESS VALIDATION CURING DEVICES

Oualification ✓ Done In process Rapid Shape Meccatronicor Scheu Dentalfarm Phrozen Sprint Ray On request **~ ~** crown **~ ~ ~ ~** splint 2.0 **~** softsplint **~ ~ ~ ~ ~**

model	~	~	~	~	~	~	~	~	~	~
model 2.0	~	~	~	~	~	~	~	~	~	~
model T	>	~	~	~	~	~	~	✓	~	~
model WW	✓	~	~	✓	~	✓	~	~	>	~
gingiva	✓	~	~	✓	~	~	~	✓	~	~
cast 2.0	✓	~	~	~	~	~	~	✓	~	~

GOOD TO KNOW ...



BOTTLE ROLLER

By using a bottle roller, optimum mixing of the material is achieved, thus preventing possible segregation. The Eco Bags can be homogenized with an appropriate attachment.

CLEANING

Best cleaning results of the production jobs are achieved when the preand post-cleaning are carried out in separate tanks in the ultrasonic unit. After cleaning with isopropanol, it is recommended to clean the bores/openings with compressed air.



POST-CURING UNIT

The post-curing units recommended in the instructions for use ensure optimum through-hardening and surface curing, thus a biocompatible end product, and ensure high color brilliance and transparency, without discoloration.



DETAX EXPERTS@













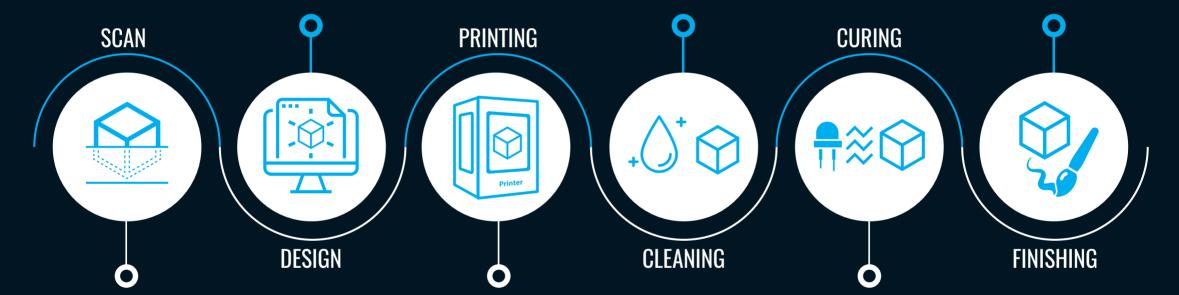
38 edition: 01.09.21

3D WORKFLOW

After completion of the design (CAD), the slicing software prepares the objects for printing. The slicing process creates the individual layers to be exposed. The software serves as an intermediary between the 3D model and the 3D printer.

After printing, the non-polymerized material on the surface must be removed so as to leave no residue before the final post-exposure. Drain the print job off in the printer, then carry out a 2-stage secondary cleaning with isopropanol in an ultrasonic device. Cleaning can also be carried out in suitable separate devices.

Finally, the surface is finished as required, e.g. mechanically polished. Perfect fit, optimal product properties and reliable reproduction are the results of a validated and certified process.



Digitization of the patient's initial situation is the basis for the digital manufacturing process. It is done using an intraoral scanner, or by scanning the model. Using the data thus generated, a three-dimensional surface structure is generated, which can then be transferred to a design software.

For a precise print job, the setting parameters of the corresponding material in the printer are necessary. These data are used not only to control the exposure process for the material, but also to determine the corresponding movement mechanics of the printers. Coordination of these processes is the prerequisite for successful DLP/LCD printing of challenging structures.

The properties of the final product depend, among other things, on the finishing process. Correct post-exposure is very important for biocompatibility. To ensure that the printed structures are fully cured, post-exposure in devices with LED lamps or xenon flashlight in an inert gas atmosphere is recommended.

CERTIFICATION



All FREEPRINT® Class IIa resins are MDR certified (October 2020). Thus, DETAX 3D materials are among the first of its sector with MDR certification.



















#HELLO **ECOBAG**

NEW: In addition to the 1-kg standard bottles, many FREEPRINT® materials will be offered in practical 3- or 5-kg Eco Bags. The bags are perfect for frequent users and are handy to use: The 2 handles (top and bottom) make it easy to fill the printer tray. Highly pigmented materials can easily be homogenized with a roller mixer (with appropriate attachment). The empty bag can be rolled up to a tiny ball, thus taking up much less waste volume and generating less plastic waste.















FREEPRINT® ortho












42 43



DETAX GmbH & Co. KG Carl-Zeiss-Str. 4 \cdot 76275 Ettlingen/Germany Tel. +49 72 43/510-0 \cdot Fax: +49 72 43/510-100 \cdot www.detax.de \cdot post@detax.de